

List of variables

Ifo Architects Survey

Data: Q1/2002-Q4/2016

As of December 2016

Contents Page 1
Description of variables Page 2-15

LMU-ifo Economics & Business Data Center (EBDC)

Poschingerstr. 5 81679 Munich





List of variables - Ifo Architects Survey

1. Identification variables

Nr.	Name	Label	German description
1.1)	year	year	Jahr
1.2)	quarter	quarter	Quartal
1.3)	idnum	idnum	Identifikationsnummer
1.4)	fedstaifo	federal state (ifo-code)	Bundesland (ifo-Kodierung)

2. Standard questions

2.1)	contr	contracts concluded during last quarter	Vertragsabschlüsse im vergangenen Quartal
2.2)	nb_12fam_c	new buildings: single- and double-family houses (costs in T€)	Neubauten: 1- und 2-Familiengebäude (Kosten in T€)
2.3)	nb_multfam_c	new buildings: multi-family houses (costs in T€)	Neubauten: Mehrfamiliengebäude (Kosten in T€)
2.4)	nb_ind_c	new buildings: industrial buildings (costs in T€)	Neubauten: Wirtschaftsbauten (Kosten in T€)
2.5)	nb_pub_c	new buildings: public buildings (costs in T€)	Neubauten: Öffentliche Hochbauten(Kosten in T€)
2.6)	nb_tot_c	new buildings: in total (costs in T€)	Neubauten: insgesamt (Kosten in T€)
2.7)	nb_12fam_gc	new buildings: single- and double-family houses (gross cubature in CBM)	Neubauten: 1- und 2-Familiengebäude (BRI in qm)
2.8)	nb_multfam_gc	new buildings: multi-family houses (gross cubature in CBM)	Neubauten: Mehrfamiliengebäude (BRI in qm)
2.9)	nb_ind_gc	new buildings: industrial buildings (gross cubature in CBM)	Neubauten: Wirtschaftsbauten (BRI in qm)
2.10)	nb_pub_gc	new buildings: public buildings (gross cubature in CBM)	Neubauten: Öffentliche Hochbauten (BRI in qm)
2.11)	nb_tot_gc	new buildings: in total (gross cubature in CBM)	Neubauten: insgesamt (BRI in qm)
2.12)	alt_12fam_c	alterations: single- and double-family houses (costs in T€)	Umbauten: 1- und 2-Familiengebäude (Kosten in T€)
2.13)	alt_multfam_c	alterations: multi-family houses (costs in T€)	Umbauten: Mehrfamiliengebäude (Kosten in T€)
2.14)	alt_ind_c	alterations: industrial buildings (costs in T€)	Umbauten: Wirtschaftsbauten (Kosten in T€)
2.15)	alt_pub_c	alterations: public buildings (costs in T€)	Umbauten: Öffentliche Hochbauten(Kosten in T€)
2.16)	alt_tot_c	alterations: in total (costs in T€)	Umbauten: insgesamt (Kosten in T€)
2.17)	csit_contr	current situation: construction contracts	Derzeitige Auftragssituation
2.18)	fsit_contr	future situation: construction contracts (next 6 months)	Voraussichtliche Auftragssituation
2.19)	bookord	booked orders (in months)	Auftragsbestand in Monaten

3. Special questions

3.1)	empl	current number of employees	Derzeitige Anzahl an Beschäftigten
3.2)	tecstaff	current number of technical employees	Derzeitige Anzahl an technischen Mitarbeitern
3.3)	comstaff	current number of commercial employees	Derzeitige Anzahl an kaufmännischen Mitarbeitern
3.4)	othstaff	current number of other employees	Derzeitige Anzahl an sonstigen Mitarbeitern
3.5)	pttime	current number of part-time employments	Derzeitige Anzahl an Teilzeitkräften
3.6)	rev	revenue from professional fees (last year)	Honorarumsatz im vergangenen Jahr
3.7)	firmstrc	structure of the firm	Bürostruktur

1	L. Identificat	ion variabl	es								
No.	Name I			Label			Survey period			Survey frequency	
1.1)	year			year				since 2002			quarterly
2000	2001	2002	2003	2004	2005	2006	2007	2008	2009	Further information	
2010	2011	2012	2013	2014	2015	2016	2017	2018	2019		

No.	Name			Label				Survey per	iod		Survey frequency
1.2)	quarter			quarter				since 2002			quarterly
2000	2004	2002	2002	2004	2005	2006	2007	2000	2000	Further information	
2000	2001	2002	2003	2004	2005	2006	2007	2008	2009	Further information	
2010	2011	2012	2013	2014	2015	2016	2017	2018	2019		
											_

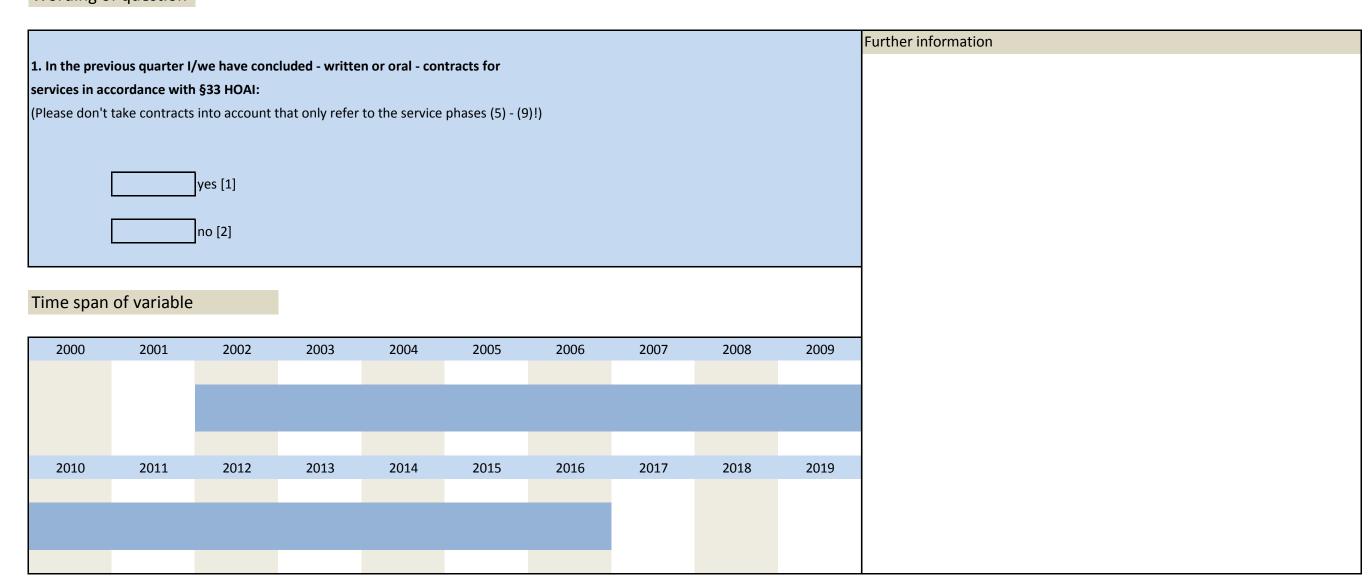
No.	Name			Label				Survey per	riod		Survey frequency
1.3)	idnum			idnum			since 2002			quarterly	
2000	2001	2002	2003	2004	2005	2006	2007	2008	2009	Further information	
2010	2011	2012	2013	2014	2015	2016	2017	2018	2019		
2010	2011	2012	2013	2014	2013	2010	2017	2018	2019		

No.	Name	Name		Label				Survey per	riod		Survey frequency
1.4)	fedstaifo			federal state	(ifo-code)			since 2002	2		quarterly
2000	2001	2002	2003	2004	2005	2006	2007	2008	2009	Further information	
										A MESSA DO NO M	
										1 "[01] Berlin"	9 "[09] Baden-Wuerttemberg"
2010	2011	2012	2013	2014	2015	2016	2017	2018	2019	2 "[02] Schleswig-Holstein"	10 "[10] Bavaria"
										3 "[03] Hamburg"	11 "[11] Saarland"
										4 "[04] Bremen"	12 "[12] Mecklenburg-Western Pomeran
										5 "[05] Lower Saxony"	13 "[13] Brandenburg"
										6 "[06] Nordrhine-Westphalia"	14 "[14] Saxony-Anhalt"
										7 "[07] Rhineland-Palatinate"	15 "[15] Saxony"
										8 "[08] Hesse"	16 "[16] Thueringia"

2. Standard questions

No.	Name	Label	Survey period	Survey frequency
2.1)	contr	contracts concluded during last quarter	since 2002	quarterly

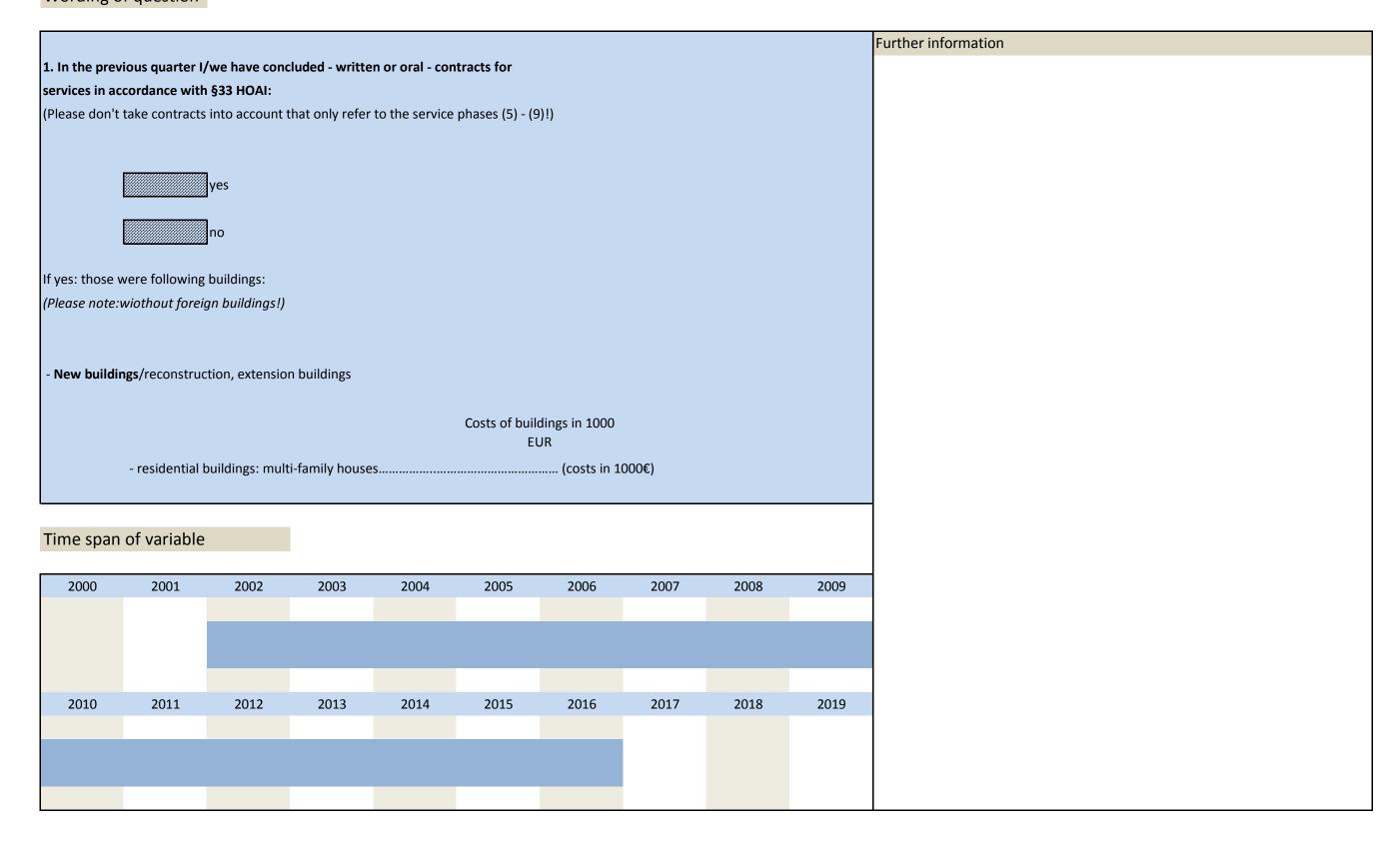
Wording of question



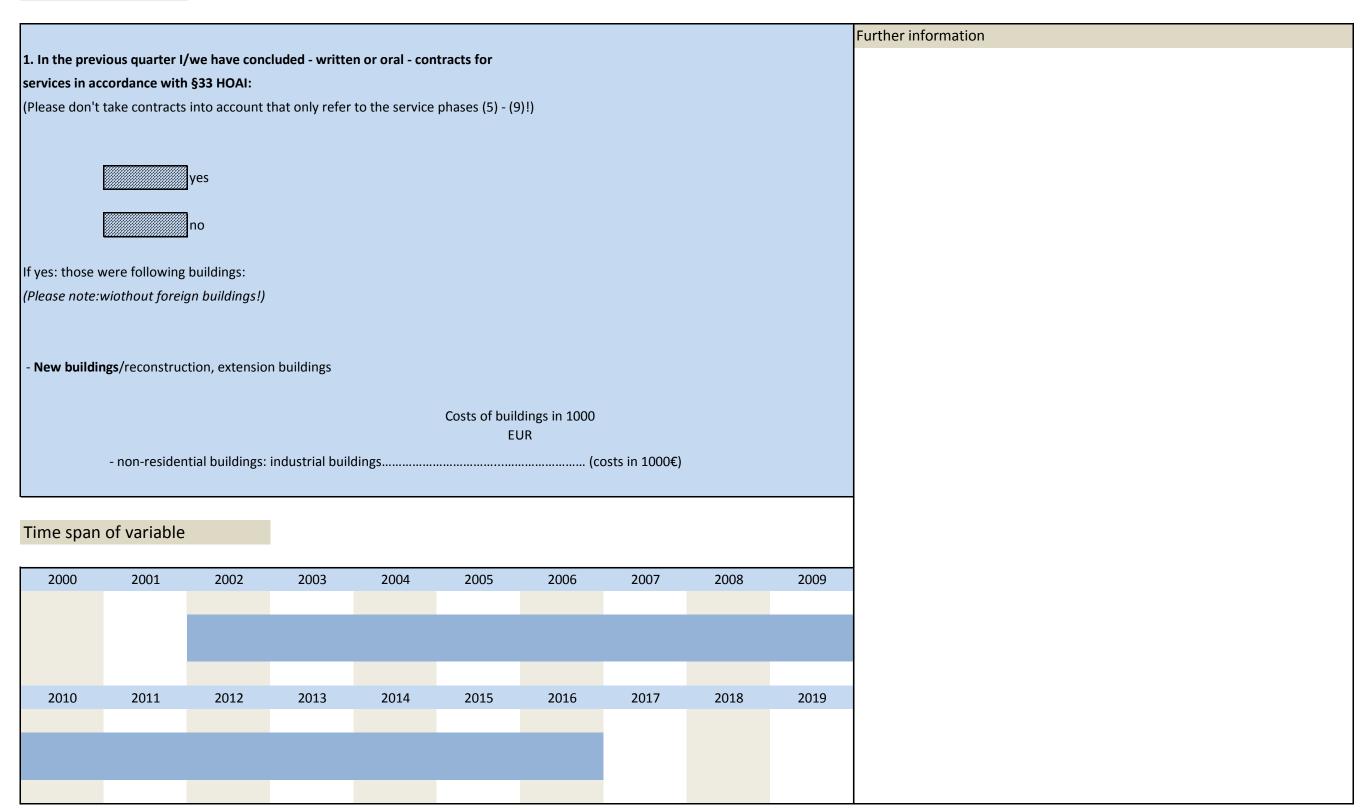
No.	Name	Label	Survey period	Survey frequency
2.2)	nb_12fam_c	new buildings: single- and double-family houses	since 2002	quarterly
,		(costs in T€)	566 2002	quarterry



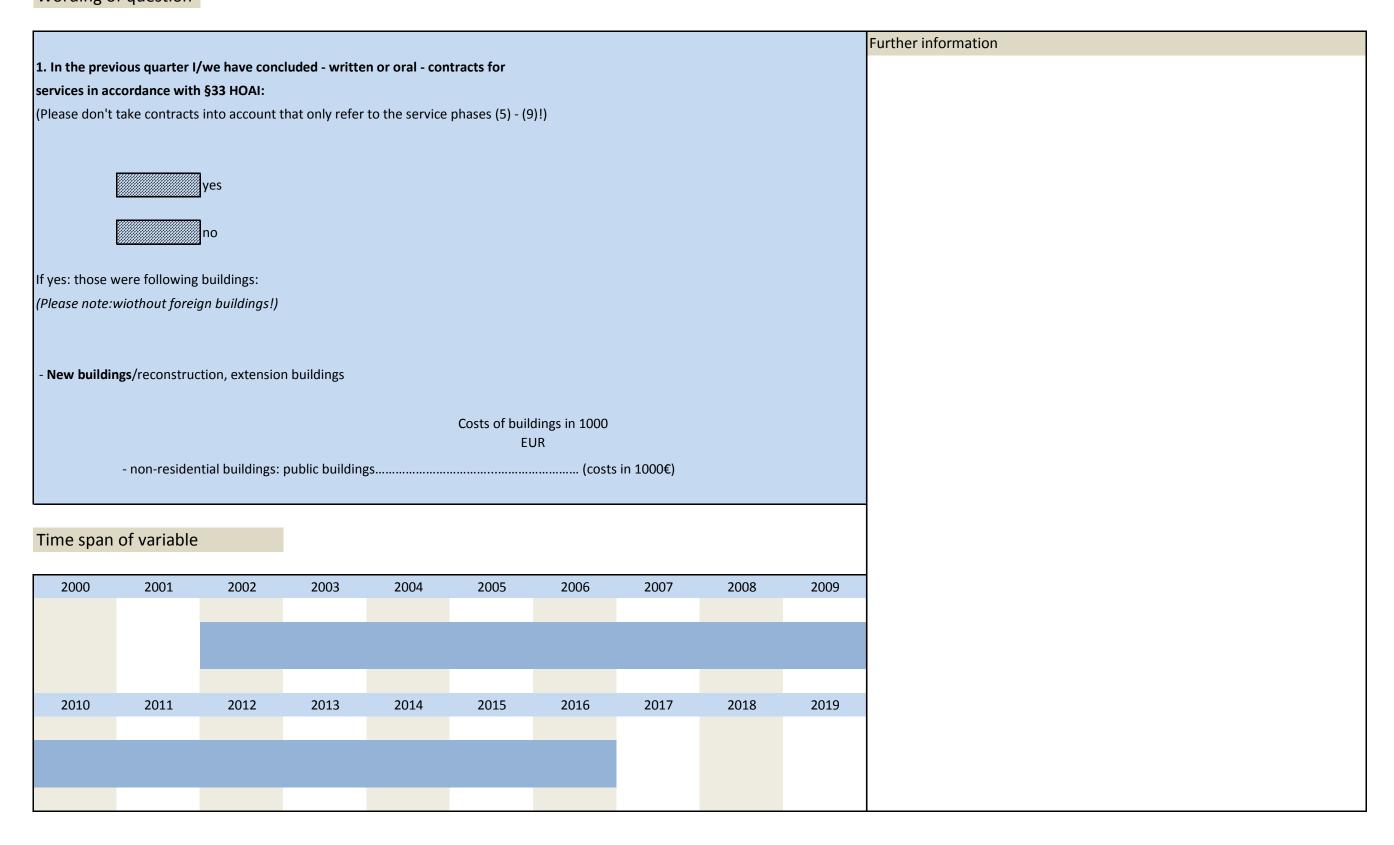
No.	Name	Label	Survey period	Survey frequency
2.3)	nb_multfam_c	new buildings: multi-family houses	since 2002	quarterly
		(costs in T€)		



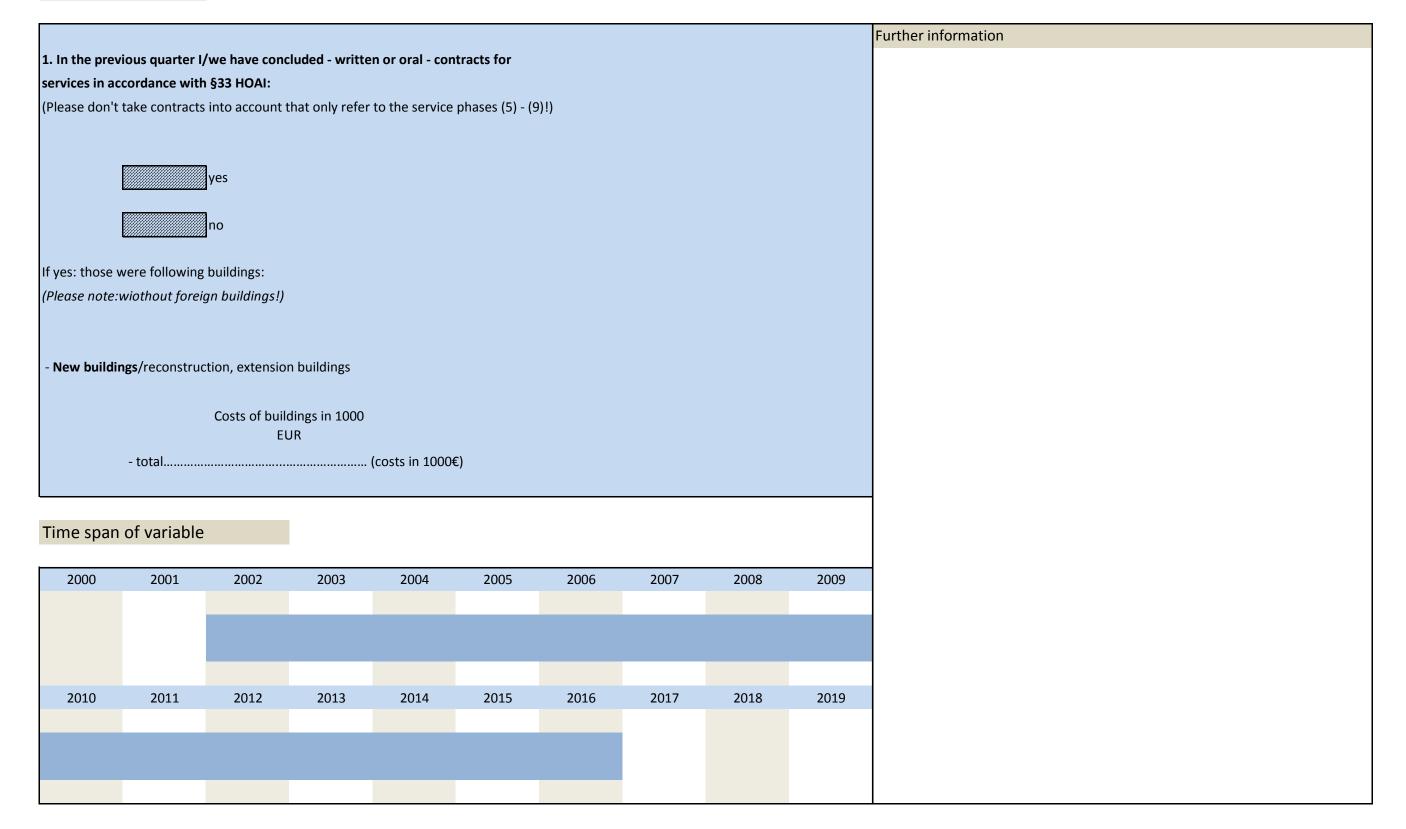
No.	Name	Label	Survey period	Survey frequency
2.4)	nb_ind_c	new buildings: industrial buildings (costs in T€)	since 2002	quarterly



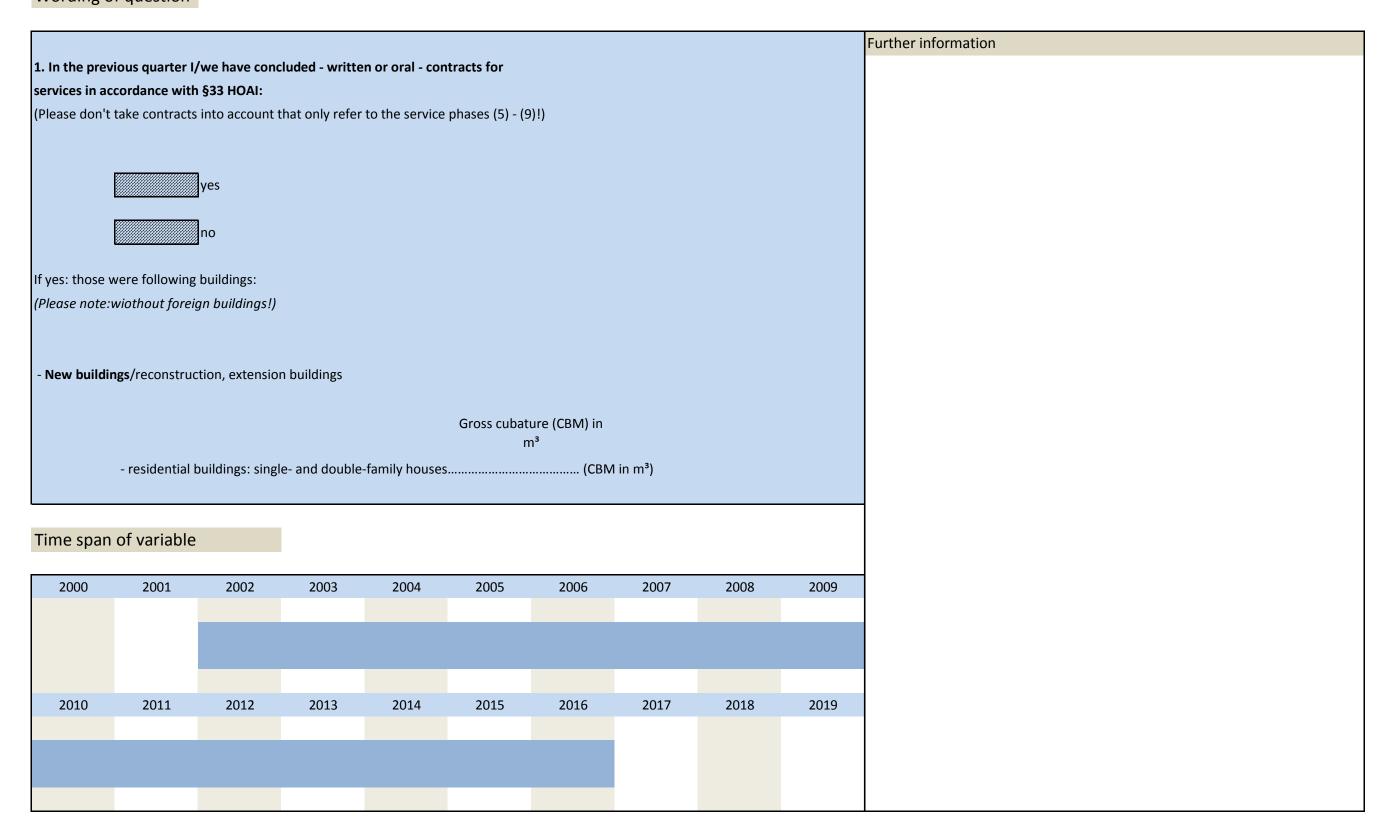
No.	Name	Label	Survey period	Survey frequency
2.5)	nb_pub_c	new buildings: public buildings	since 2002	quarterly
		(costs in T€)		



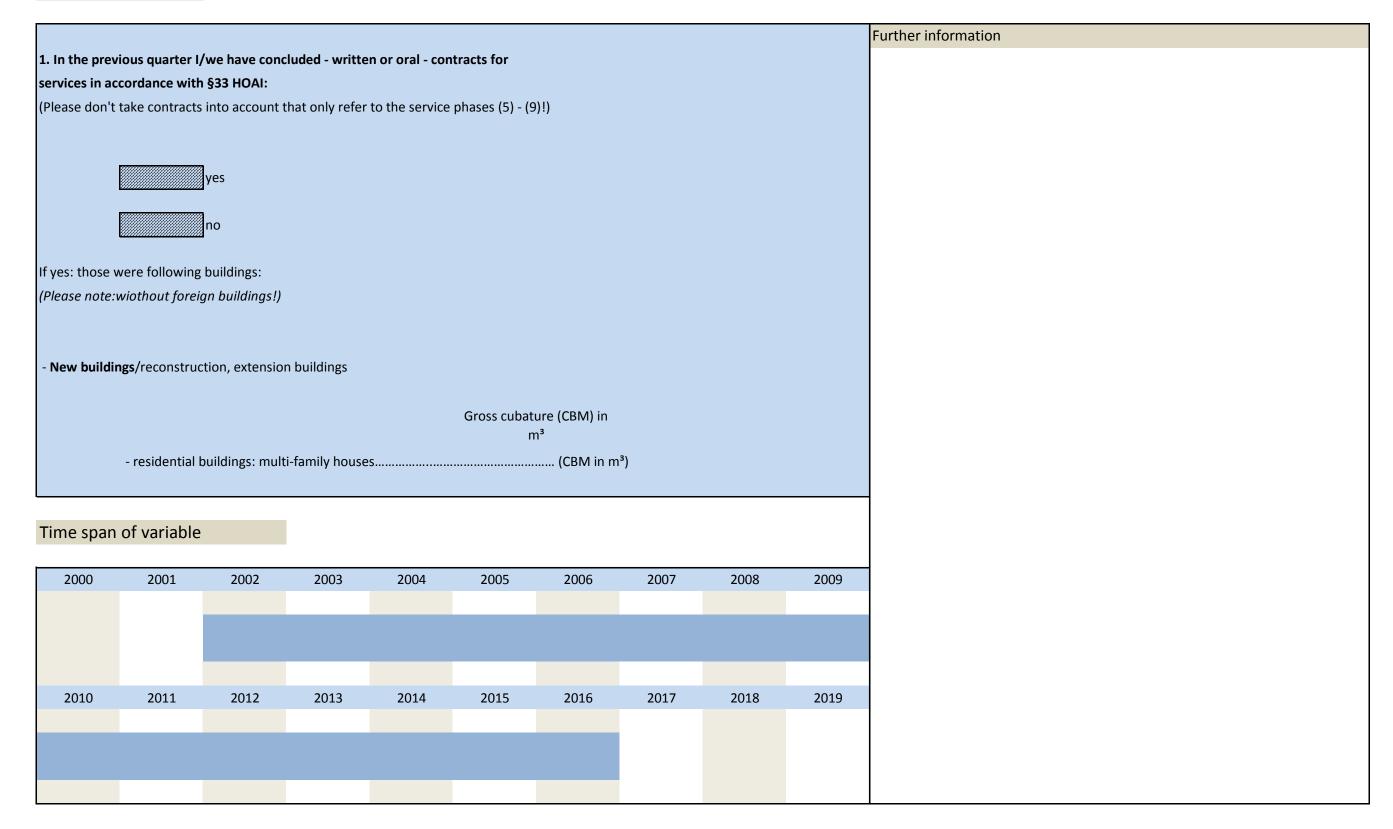
No.	Name	Label	Survey period	Survey frequency
2.6)	nb_tot_c	new buildings: in total	since 2002	quarterly
		(costs in T€)		,



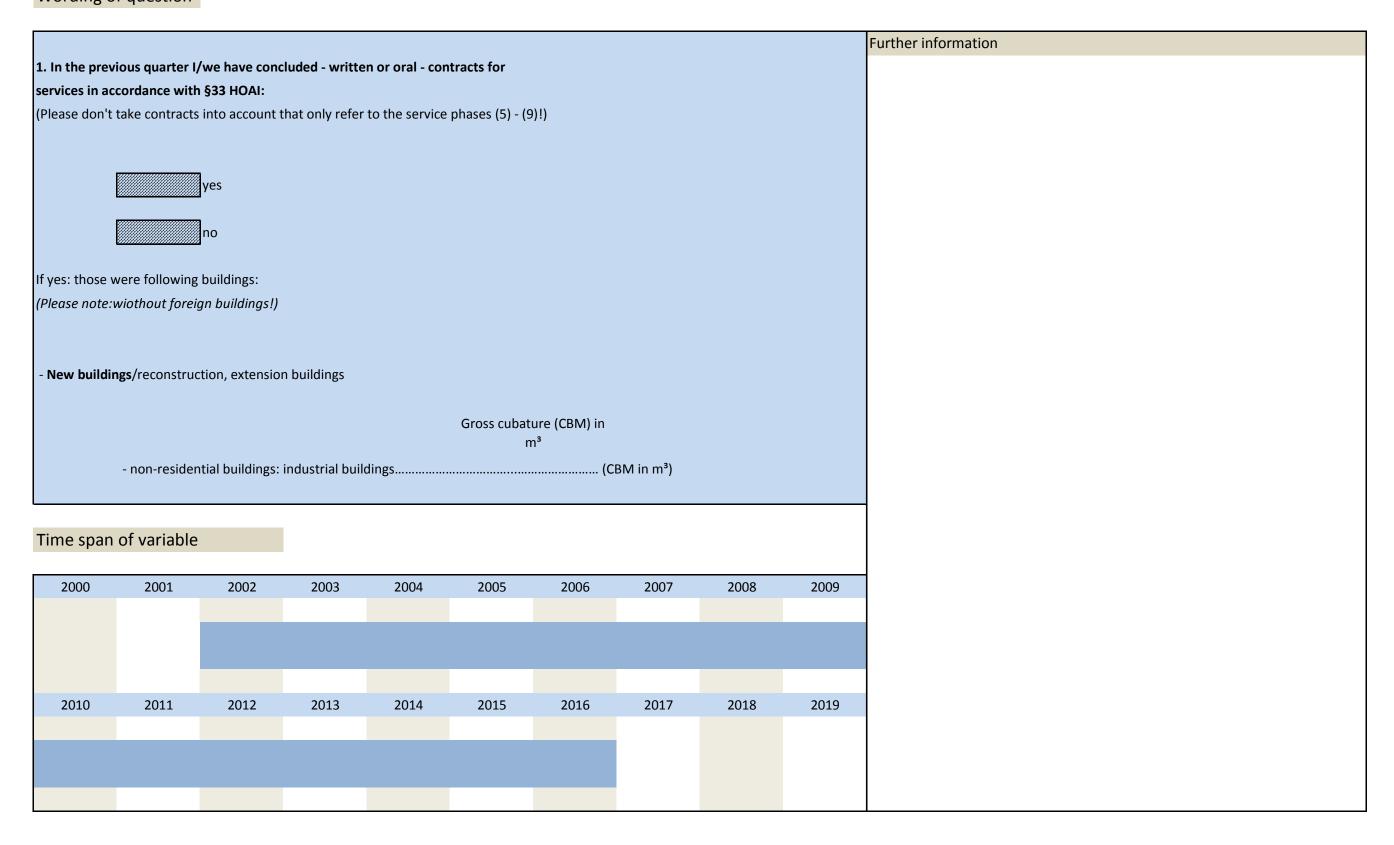
No.	Name	Label	Survey period	Survey frequency
2.7)	nb_12fam_gc	new buildings: single- and double-family houses	since 2002	quarterly
		(costs in T€)		



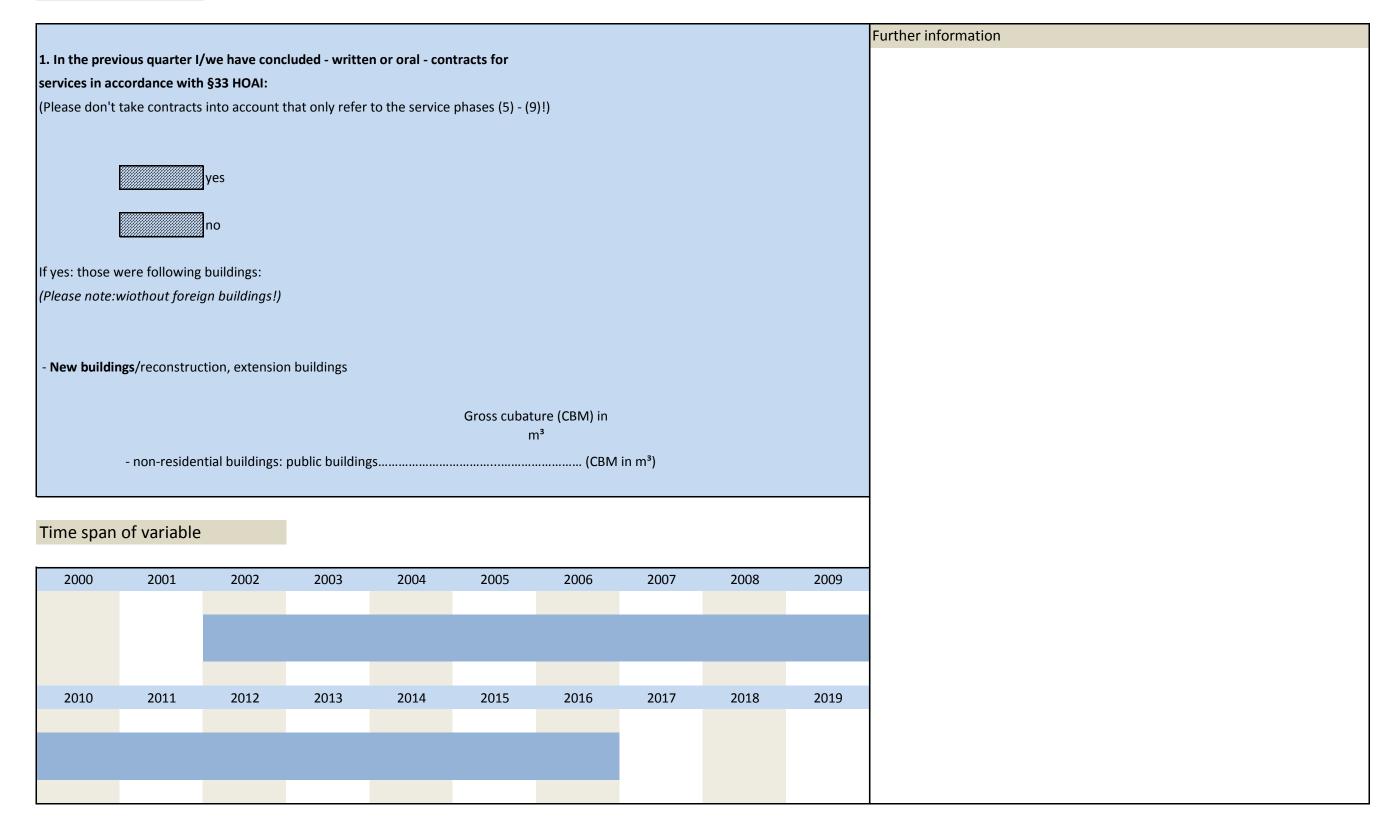
No.	Name	Label	Survey period	Survey frequency
2.8)	nb_multfam_gc	new buildings: multi-family houses (costs in T€)	since 2002	quarterly



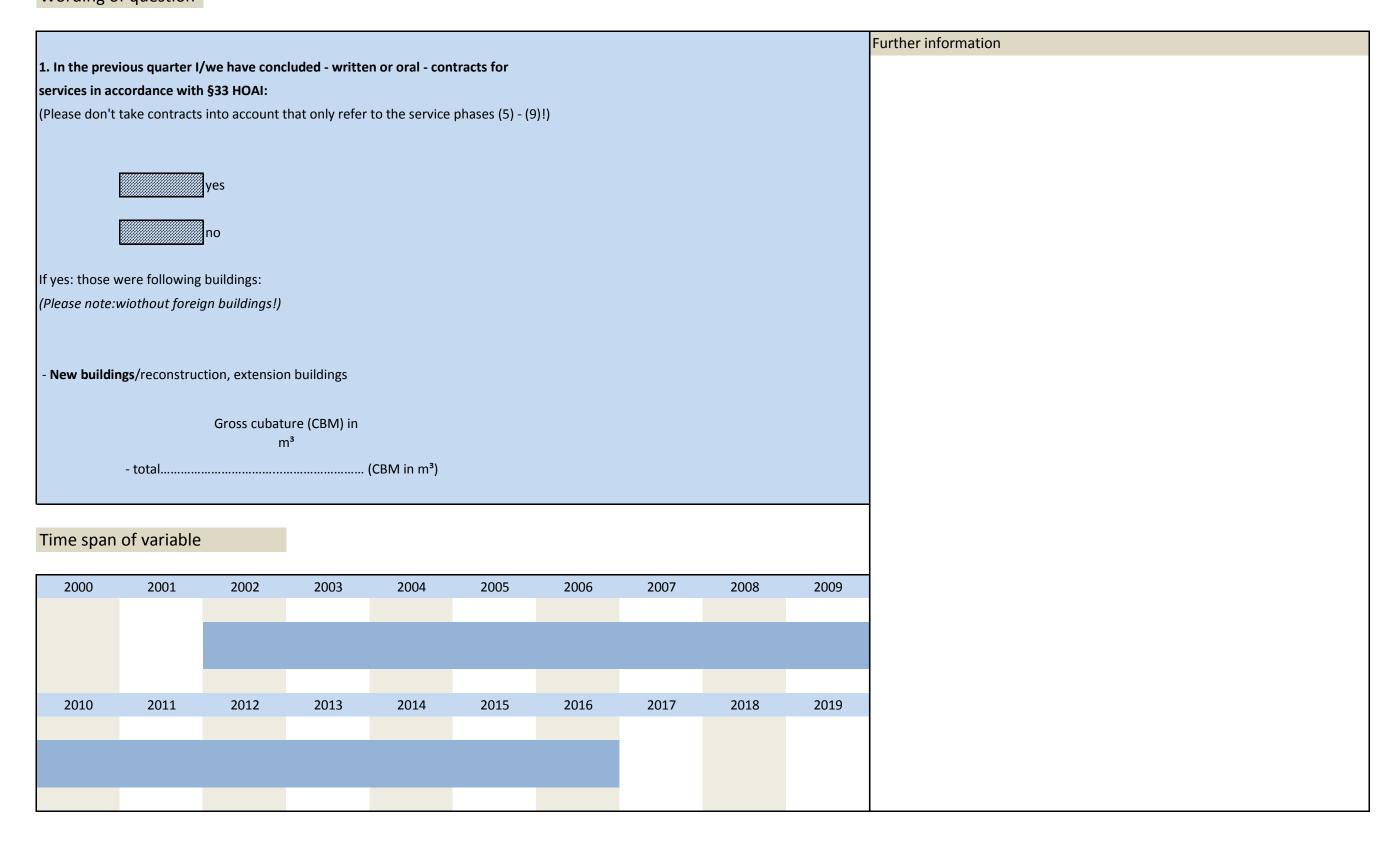
No.	Name	Label	Survey period	Survey frequency
2.9)	nb_ind_gc	new buildings: industrial buildings	since 2002	quarterly
		(costs in T€)		



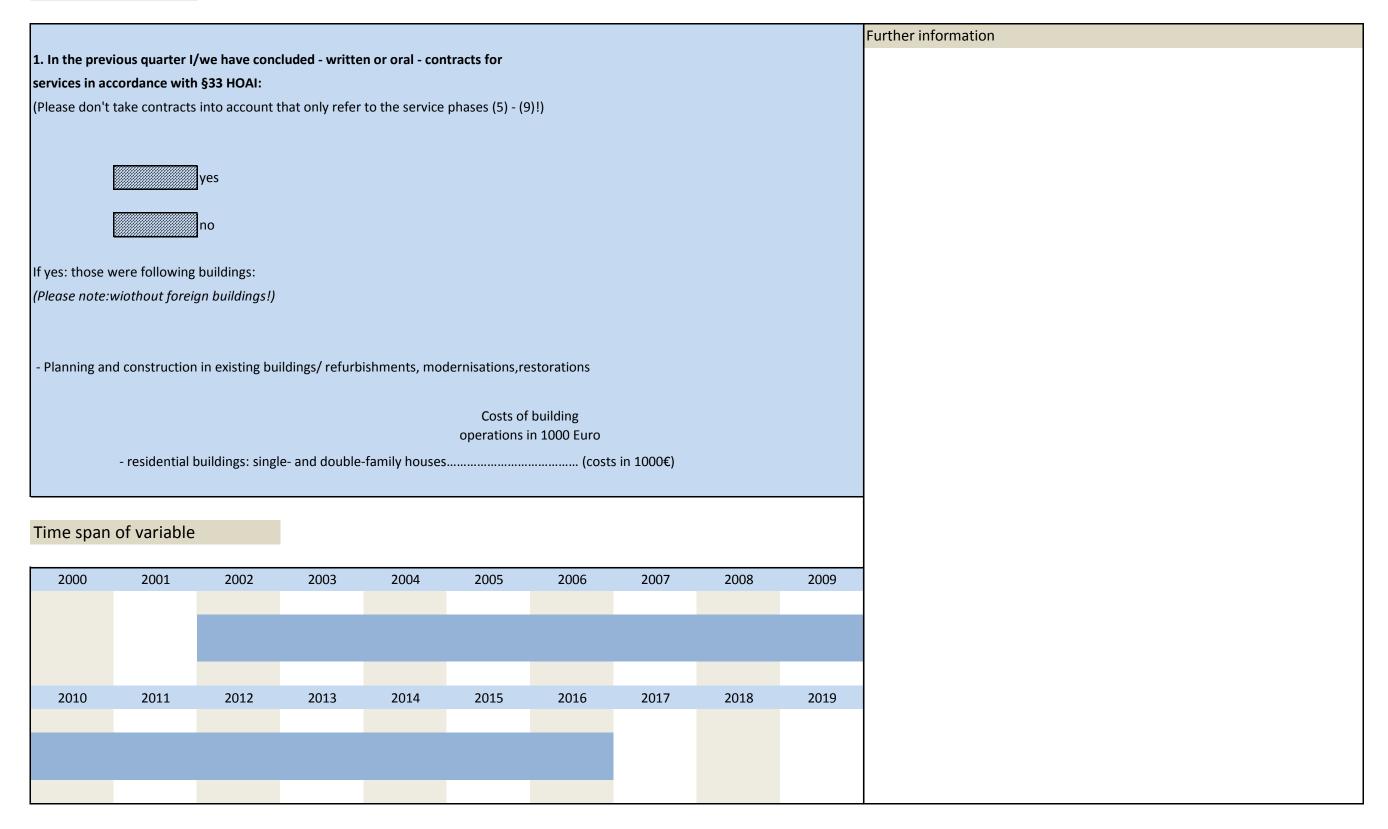
No.	Name	Label	Survey period	Survey frequency
2.10)	nb_pub_gc	new buildings: public buildings	since 2002	quarterly
		(costs in T€)		



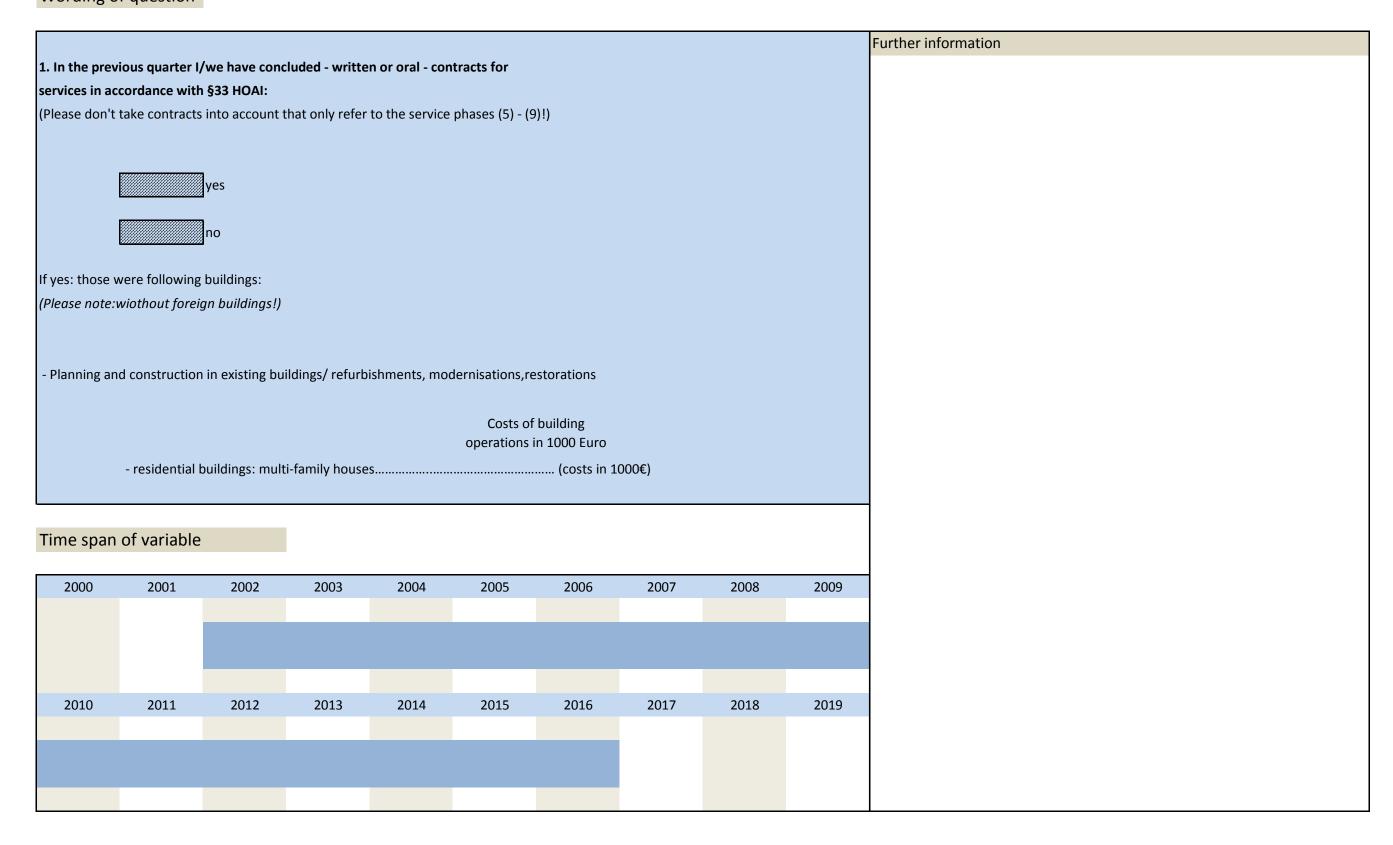
No.	Name	Label	Survey period	Survey frequency
2.11)	nb_tot_gc	new buildings: in total	since 2002	quarterly
		(costs in T€)		



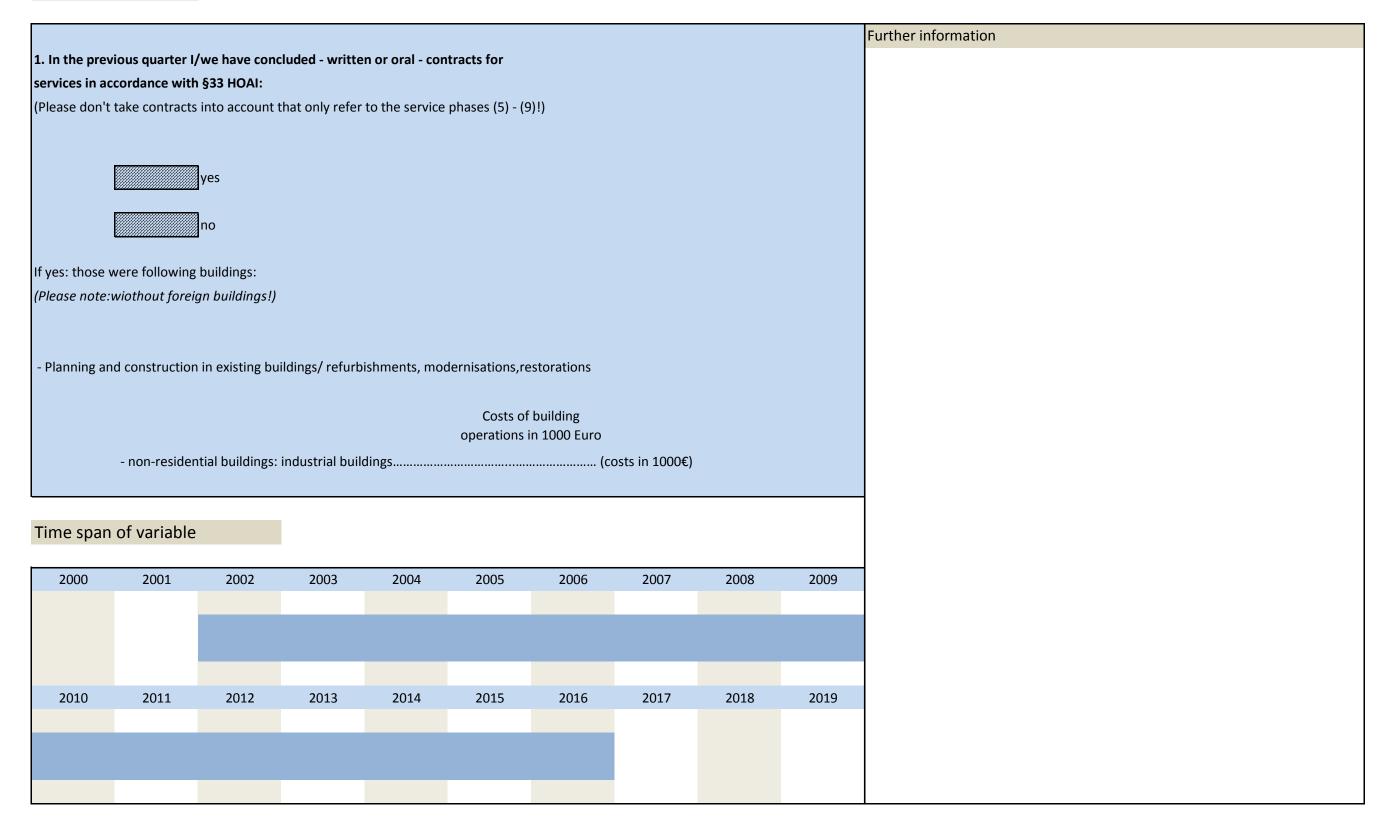
No.	Name	Label	Survey period	Survey frequency
2.12)	alt_12fam_c	alterations: single- and double-family houses	since 2002	quarterly
		(costs in T€)		



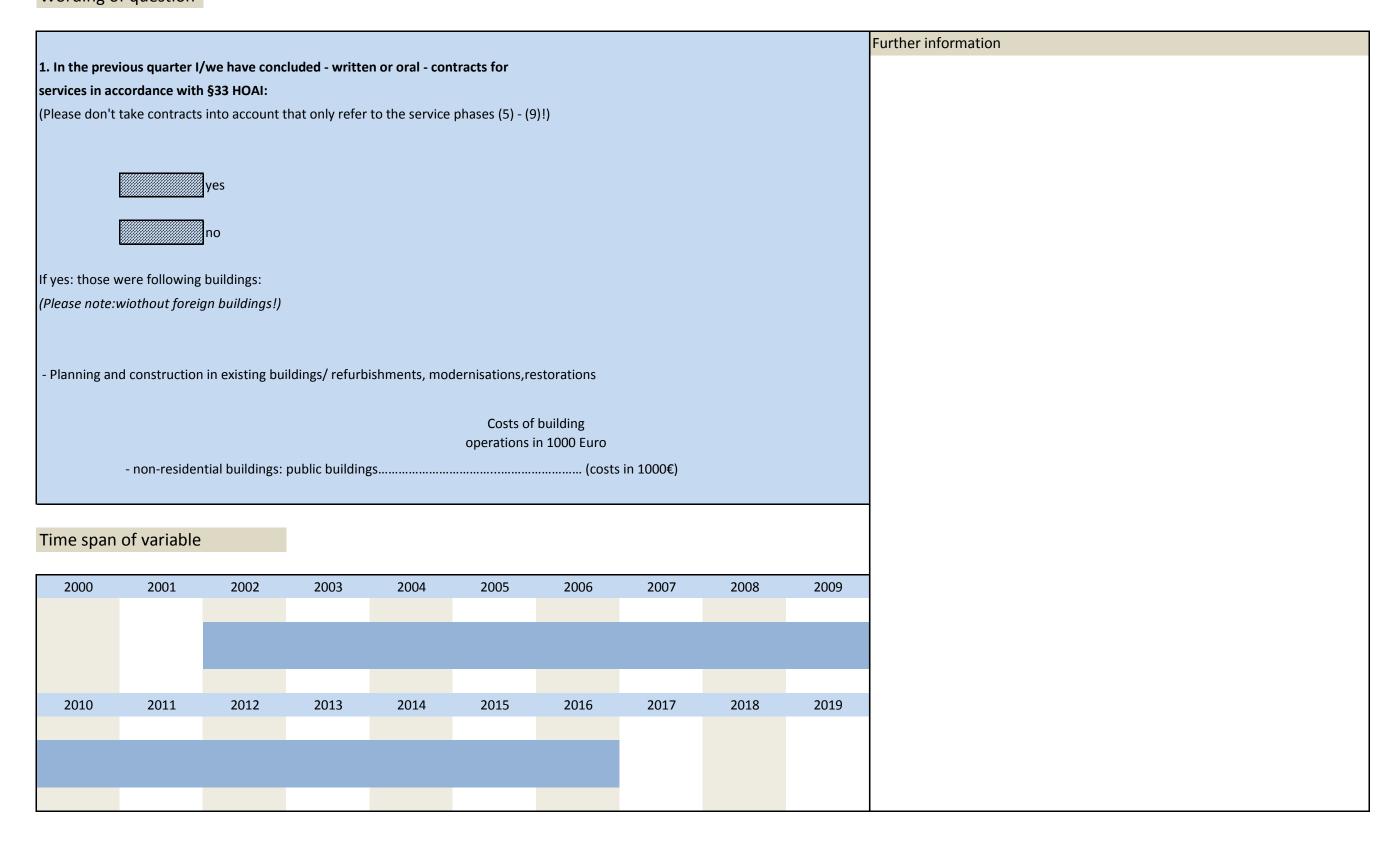
No.	Name	Label	Survey period	Survey frequency
2.13)	alt_multfam_c	alterations: multi-family houses	since 2002	quarterly
		(costs in T€)		



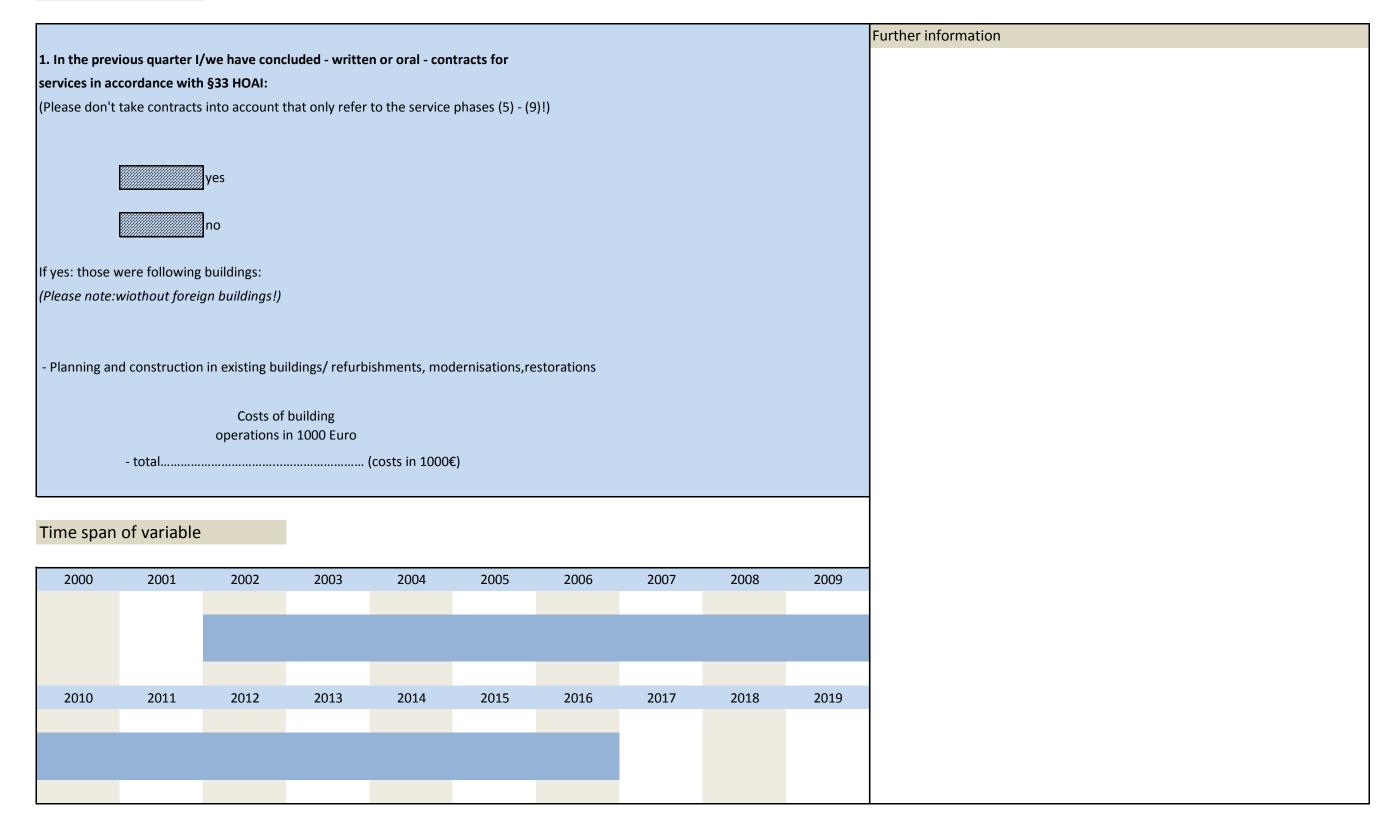
No.	Name	Label	Survey period	Survey frequency
2.14)	alt_ind_c	alterations: industrial buildings (costs in T€)	since 2002	quarterly
		(costs in T€)		

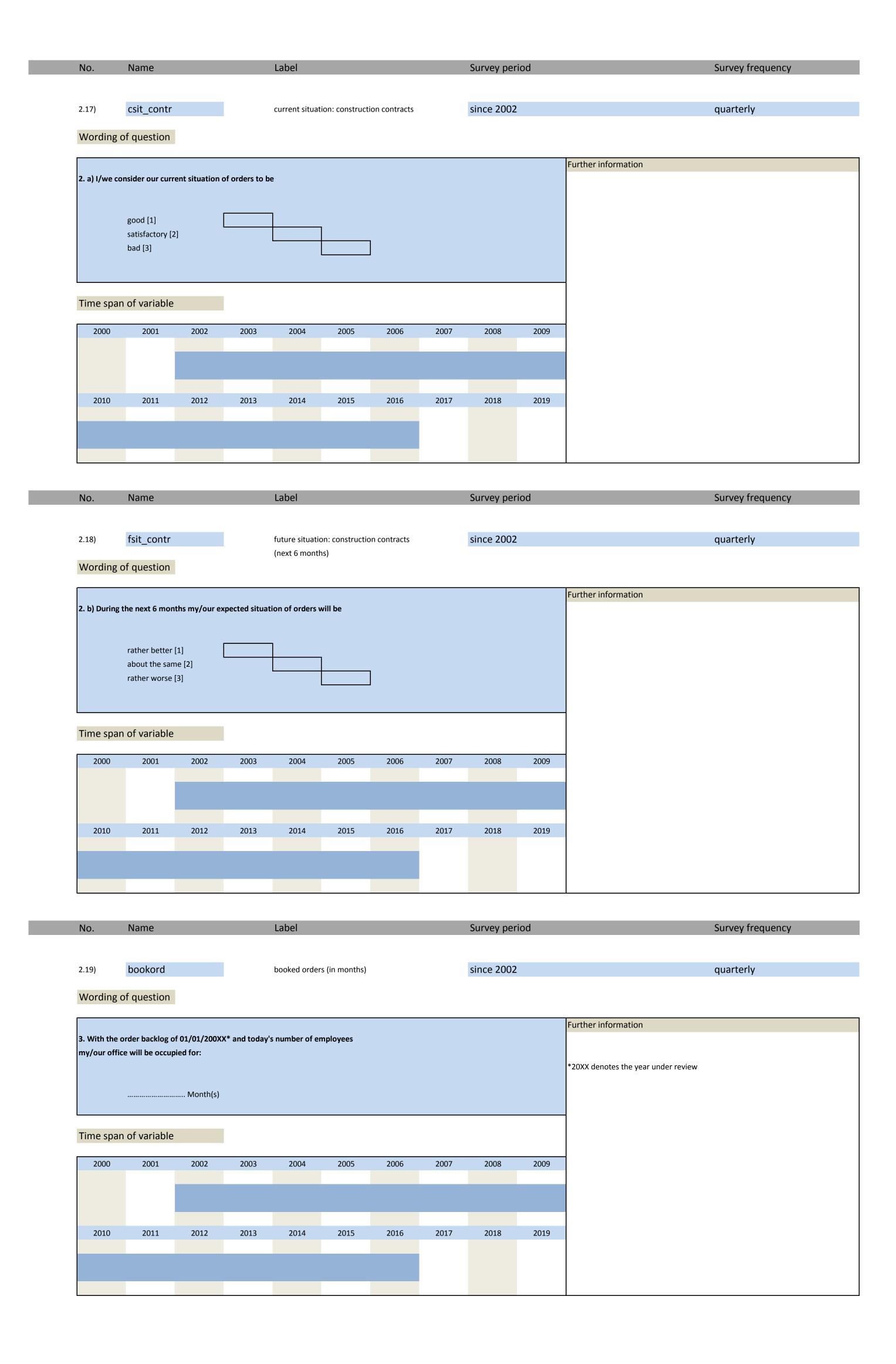


No.	Name	Label	Survey period	Survey frequency
2.15)	alt_pub_c	alterations: public buildings	since 2002	quarterly
		(costs in T€)		



No.	Name	Label	Survey period	Survey frequency
2.16)	alt_tot_c	alterations: in total	since 2002	quarterly
		(costs in T€)		

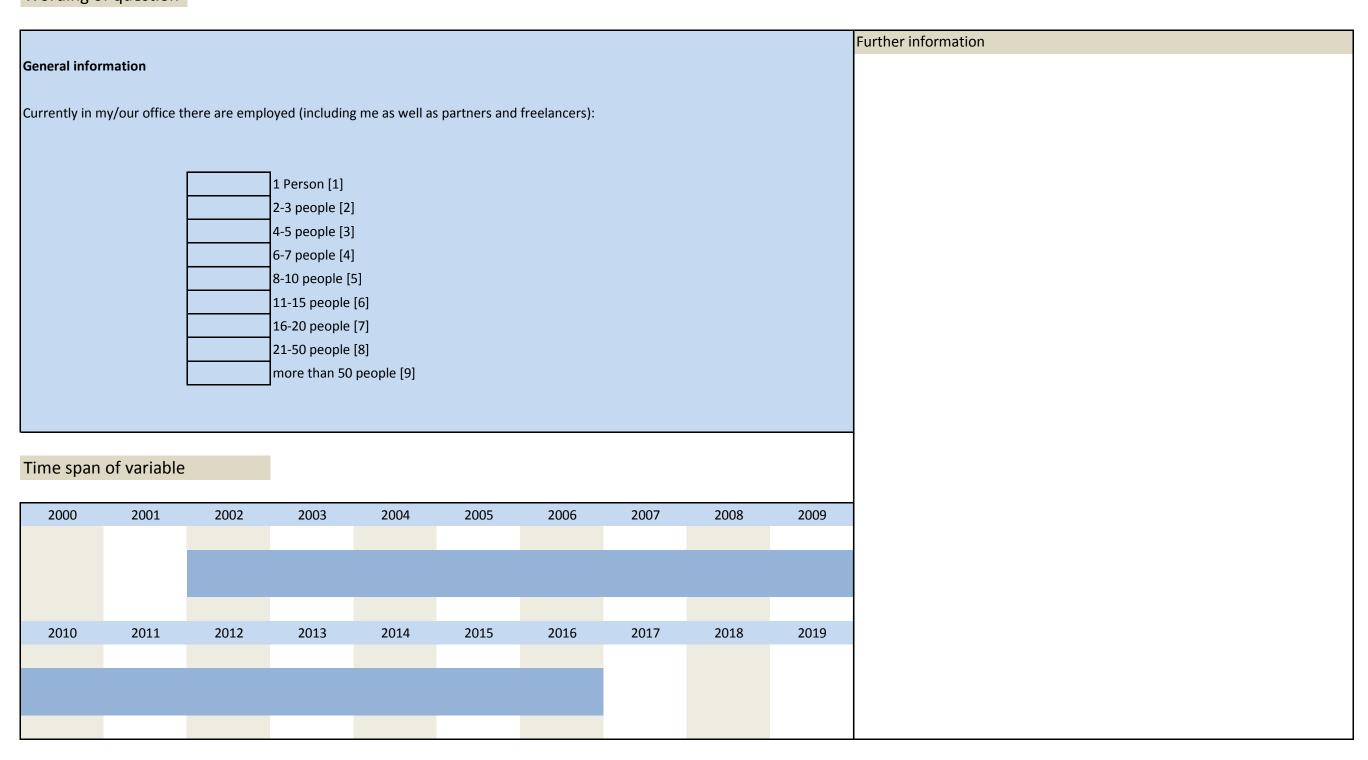




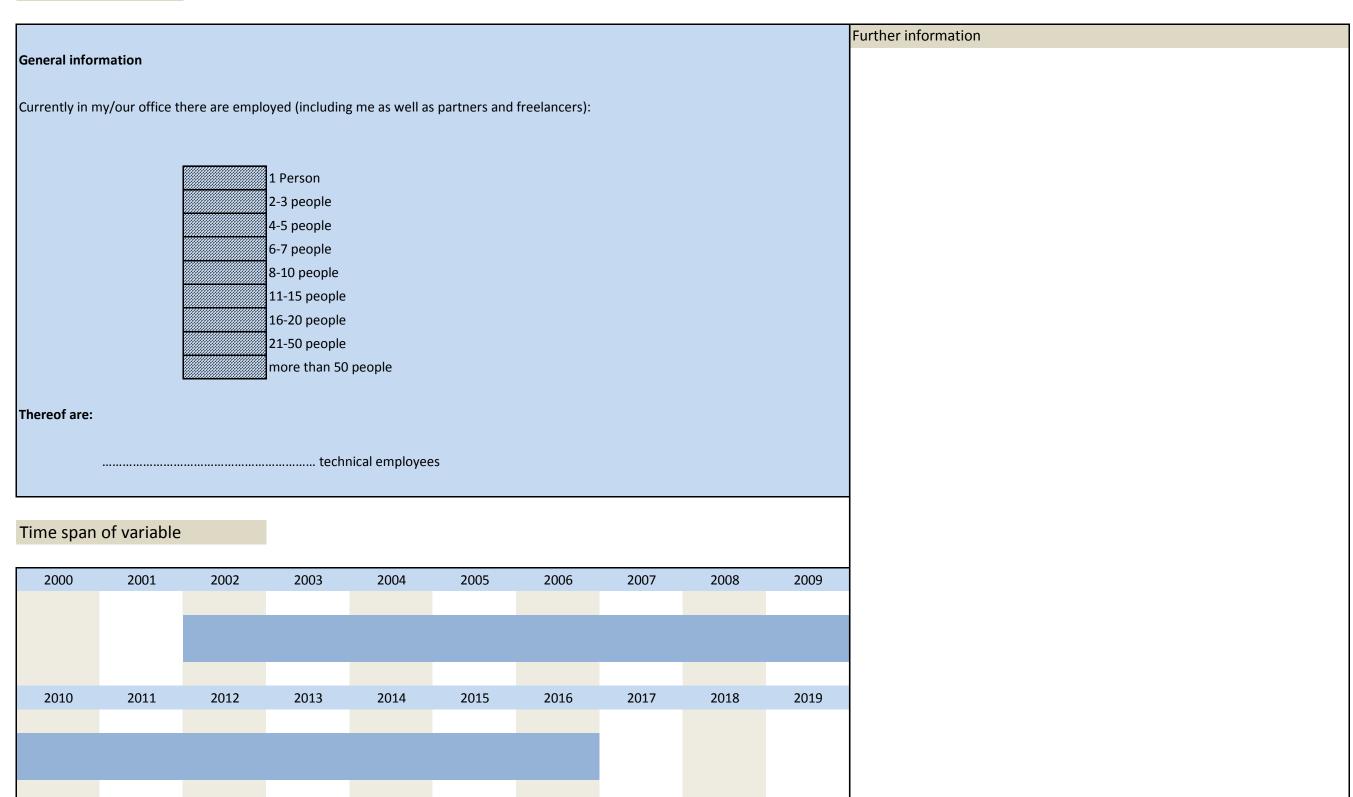
3. Special questions

NO.	name	Labei	Survey period	Survey frequency
3.1)	empl	current number of employees	since 2002	annual, 1st quarter

Wording of question



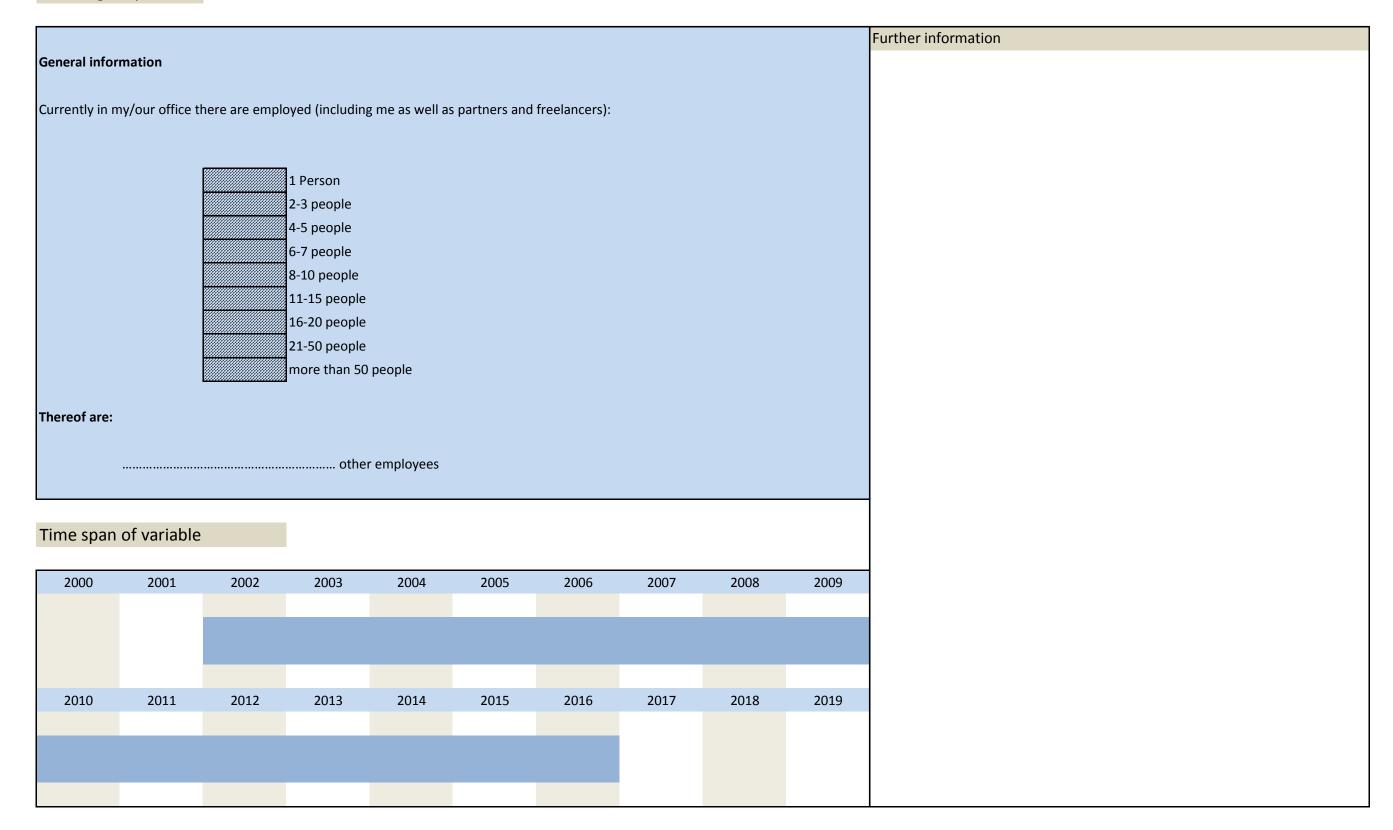
No.	Name	Label	Survey period	Survey frequency
3.2)	tecstaff	current number of technical employees	since 2002	annual, 1st quarter



No.	Name		Label				Survey per	riod	Survey frequency
3.3)	comstaff		current num	ber of commer	rcial employees	S	since 2002	2	annual, 1st quarter
Wording (of question								
General info	rmation								Further information
Currently in	my/our office there are	employed (includ	ng me as well a	s partners and	I freelancers):				
Thereof are:	n of variable	1 Person 2-3 people 4-5 people 6-7 people 8-10 people 11-15 peop 16-20 peop 21-50 peop more than 5	le le 50 people	oyees					
2000	2001 200	2 2003	2004	2005	2006	2007	2008	2009	
						2615			
2010	2011 201	2 2013	2014	2015	2016	2017	2018	2019	

No. Name Label Survey period Survey frequency

3.4) othstaff current number of other employees since 2002 annual, 1st quarter



	Name			Label				Survey per	riod		Survey frequency
3.5)	pttime		ı	current numbe	er of nart-time	e employment	rc	since 2002			annual, 1st quarter
5.3)	pttime			current numbe	er or part-time	e employment	.5	SITILE 2002	•		ailliuai, 1st quartei
Wording o	of question										
	·										
										Further information	
General info	rmation										
Of the total e	mployed peop	ole are									
or the total e	піріоува реор	ле ale									
		Dart time	e employees								
		Pai t-tiiiit	c Cilipidyces								
		Part-tillit	comployees								
		Part-tille	comployees								
Time span	of variable		comployees								
	of variable)									
Time span			2003	2004	2005	2006	2007	2008	2009		
	of variable)		2004	2005	2006	2007	2008	2009		
	of variable)		2004	2005	2006	2007	2008	2009		
	of variable)		2004	2005	2006	2007	2008	2009		
	of variable)		2004	2005	2006	2007	2008	2009		
2000	of variable	2002	2003								
2000	of variable	2002	2003								
2000	of variable	2002	2003								

3.6) rev revenue from professional fees since 2002	annual, 1st quarter
3.6) rev revenue from professional fees since 2002	annual, 1st quarter
Site 2002	arriadi, 13t quarter
(last year)	
Wording of question	
General information Further information	
The revvenues from professional fees of my/our office was:	
*20YY denotes the previous year	
In 20YY*	
less than 20.000 EUR [1]	
20.000 EUR to 30.000 EUR [2]	
30.000 EUR to 40.000 EUR [3]	
40.000 EUR to 50.000 EUR [4]	
50.000 EUR to 75.000 EUR [5] 75.000 EUR to 100.000 EUR [6]	
100.000 EUR to 125.000 EUR [7]	
125.000 EUR to 250.000 EUR [8]	
250.000 EUR to 500.00 EUR [9]	
500.000 EUR to 1 M EUR [10]	
1 M EUR to 2 M EUR [11] more than 2 M EUR [12]	
Time span of variable	
2000 2001 2002 2003 2004 2005 2006 2007 2008 2009	
2010 2011 2012 2013 2014 2015 2016 2017 2018 2019	
2010 2017 2010 2017	

	Name			Label				Survey per	iod	Survey frequency
3.7)	firmstrc			structure of t	he firm			since 2002		annual, 1st quarter
Wording o	of question									
										Further information
General infor	rmation									
firm structure	e:									
		l	1							
		sole owner [1	.]							
		partnership, e	etc [2]							
Time span	of variable									
	of variable									
Time span 2000	of variable	2002	2003	2004	2005	2006	2007	2008	2009	
			2003	2004	2005	2006	2007	2008	2009	
			2003	2004	2005	2006	2007	2008	2009	
2000	2001	2002								
			2003	2004	2005	2006	2007	2008	2009	
2000	2001	2002								
2000	2001	2002								